Figure 1. Proportion of Students in FI vs. CF in BC Public Schools (2004/05—2013/14)

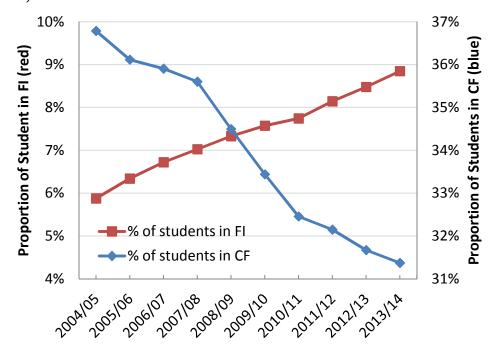
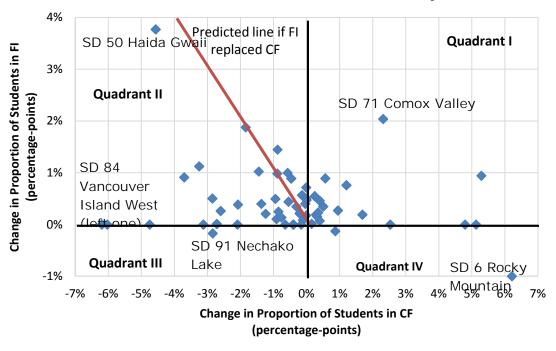
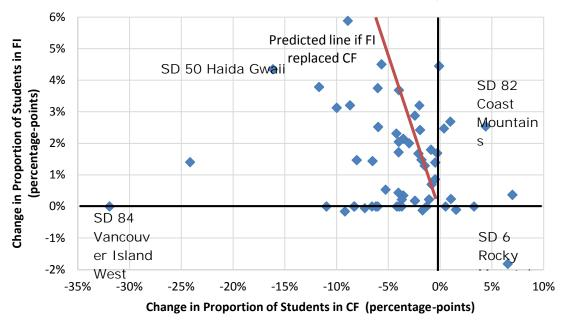


Figure 2. Change in Proportion of Students in FI vs. Change in Proportion of Students in CF in BC Public Schools (2012/13--2013/14, 2 years)



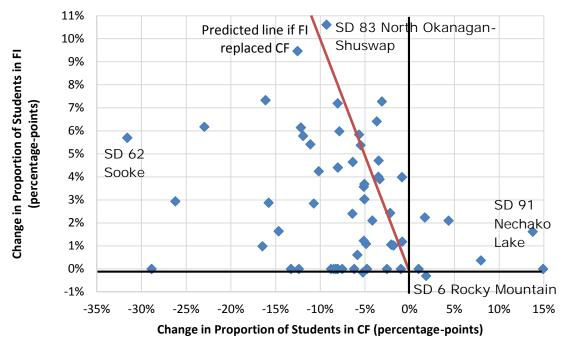
Note: SDs with no FI program were considered to have a 0% change in proportion of students in FI.

Figure 3. Change in Proportion of Students in FI vs. Change in Proportion of Students in CF in BC Public Schools (2008/09--2013/14, 6 years)



Note: SDs with no FI program were considered to have a 0% change in proportion of students in FI.

Figure 4. Change in Proportion of Students in FI vs. Change in Proportion of Students in CF in BC Public Schools (2003/04--2013/14, 11 years)



Note: SDs with no FI program were considered to have a 0% change in proportion of students in FI.