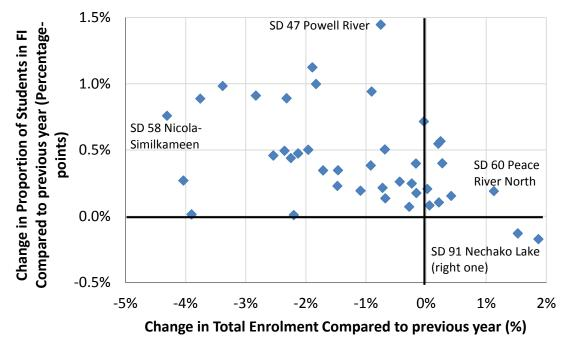
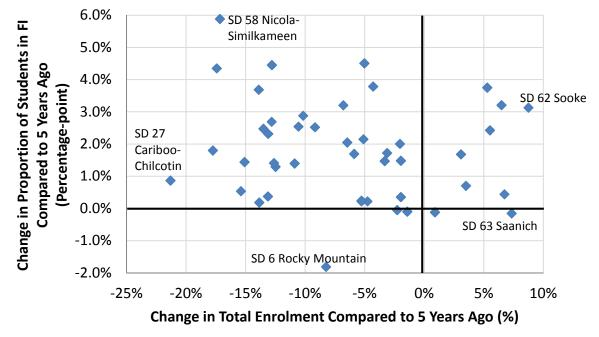
Figure 1. Change in Proportion of Students in FI vs. Percentage Change in Total Enrolment for BC SDs (2012/13—2013/14, 2 years). Outliers removed.



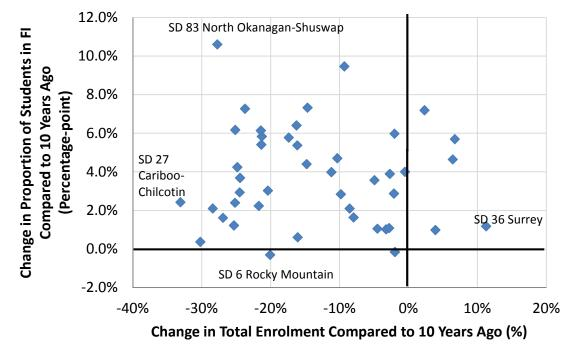
Note: Actual FI enrolment numbers may be higher than reported due to possible missing data.

Figure 2. Change in Proportion of Students in FI vs. Percentage Change in Total Enrolment for BC SDs (2008/09—2013/14, 6 years). Outliers removed.



Note: Actual FI enrolment numbers may be higher than reported due to possible missing data.

Figure 3. Change in Proportion of Students in FI vs. Percentage Change in Total Enrolment for BC SDs (2003/04—2013/14, 11 years). Outliers removed.



Note: Actual FI enrolment numbers may be higher than reported due to possible missing data.